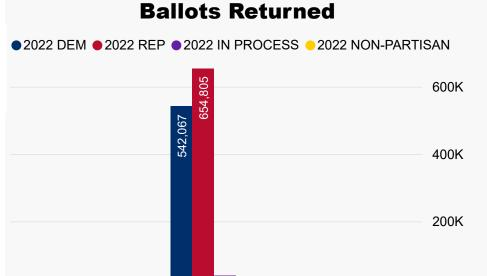
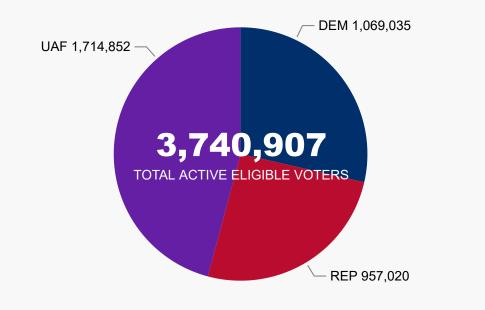


1,220,255
MAIL BALLOTS TOTAL
15,022
IN PERSON TOTAL

**1,235,277**TOTAL BALLOTS RETURNED

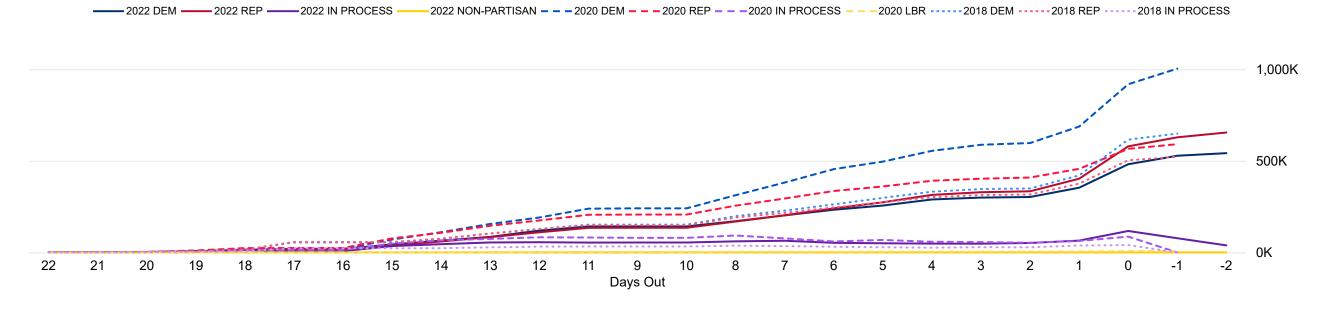
2022 State Primary
Ballot Return Reporting
July 1, 2022
(as of 8:30 AM, July 1, 2022)





**2022 State Primary Eligible Active Voters** 

# State Primary Comparison Trend Line 2022, 2020 & 2018





431,434
UNAFFILIATED BALLOTS RETURNED

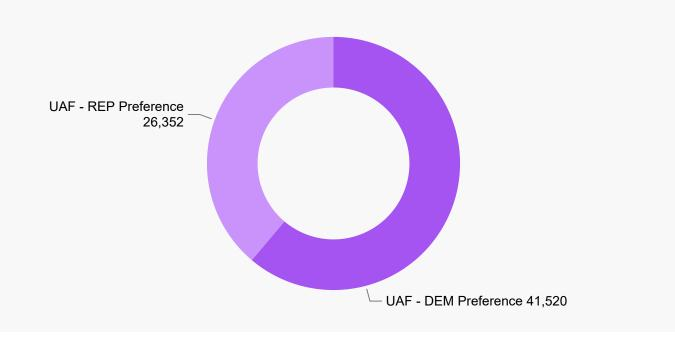
## **2022 State Primary**

Ballot Return Reporting July 1, 2022 (as of 8:30 AM, July 1, 2022)

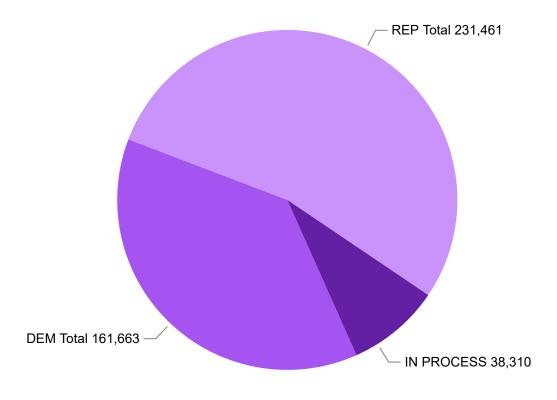
#### **Unaffiliated Voters**

**1,714,852** UAF

#### **Unaffiliated Preferences**



# **Ballot Type Returned by Unaffiliated**





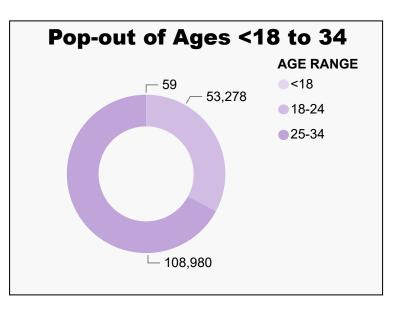
#### **Total Ballots Tabulated by Age Range**

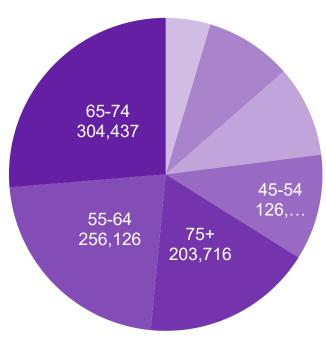
**AGE RANGE** <18 18-24 35-44 25-34 45-54 75+ 55-64 65-74

**1,235,277**TOTAL BALLOTS RETURNED

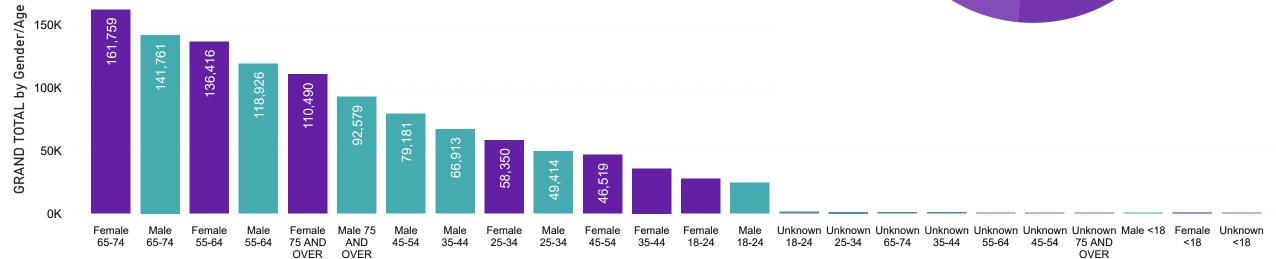
**2022 State Primary** 

Ballot Return Reporting July 1, 2022 (as of 8:30 AM, July 1, 2022)





## **Total Ballots Tabulated by Gender/Age Range**



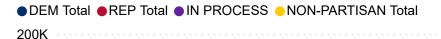


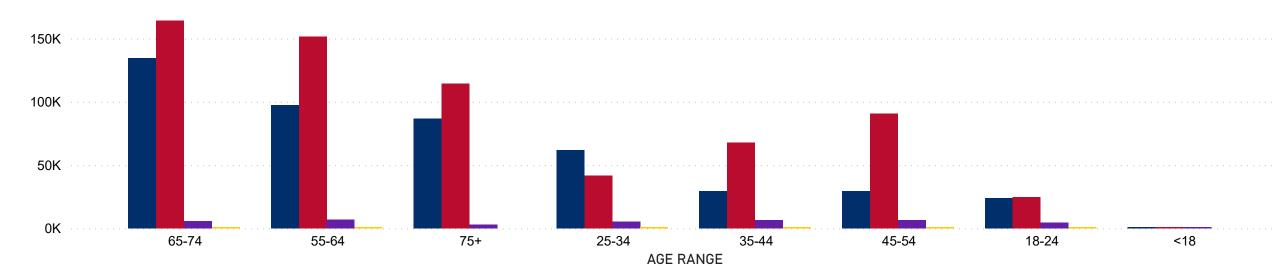
**1,235,277**TOTAL BALLOTS RETURNED

## **2022 State Primary**

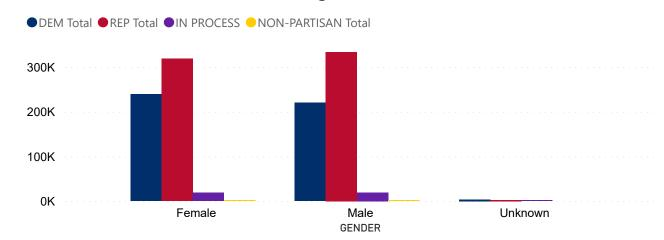
Ballot Return Reporting July 1, 2022 (as of 8:30 AM, July 1, 2022)

#### **Ballot Type Tabulated by Age Range**





# **Total Ballots Tabulated by Gender**



# State Primary Comparison Trend Line 2022, 2020 & 2018

