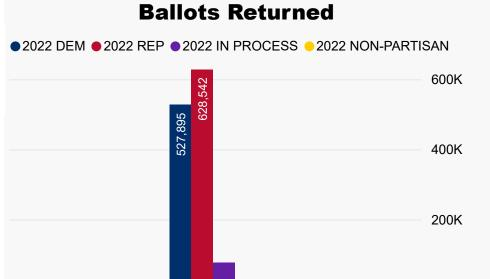
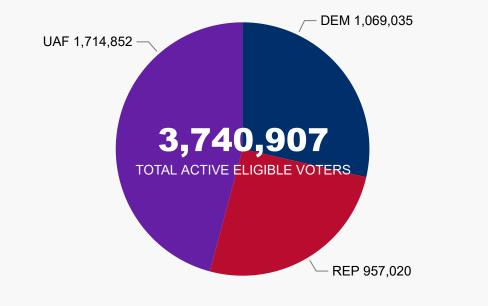


1,218,767 MAIL BALLOTS TOTAL 15,021 IN PERSON TOTAL

1,233,788TOTAL BALLOTS RETURNED

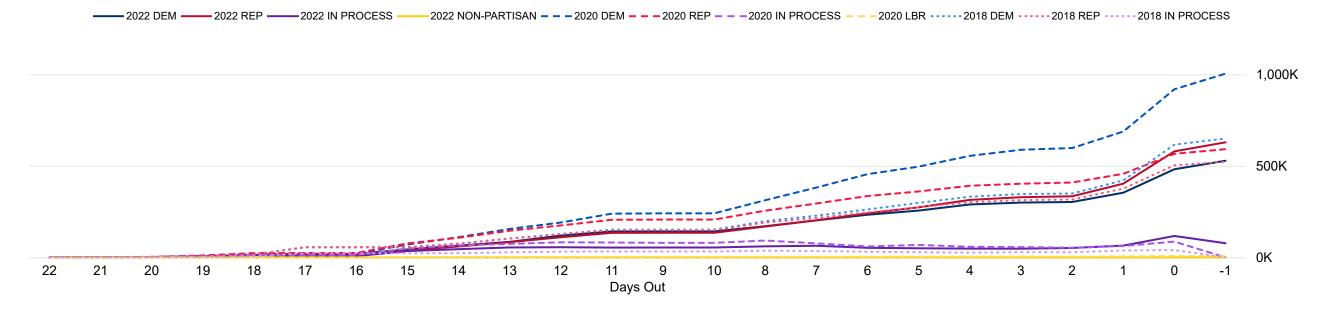
2022 State Primary
Ballot Return Reporting
June 30, 2022
(as of 11:59 PM, June 29, 2022)





2022 State Primary Eligible Active Voters

State Primary Comparison Trend Line 2022, 2020 & 2018





430,865
UNAFFILIATED BALLOTS RETURNED

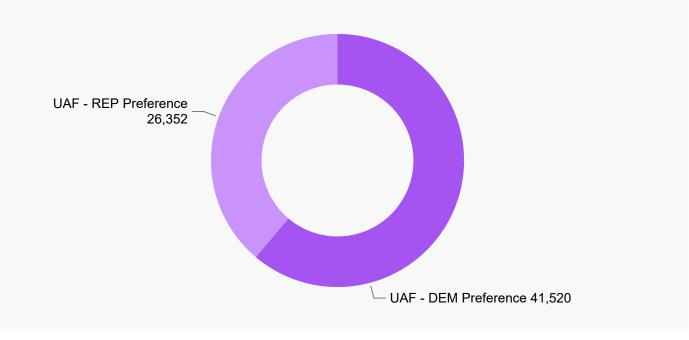
2022 State Primary

Ballot Return Reporting June 30, 2022 (as of 11:59 PM, June 29, 2022)

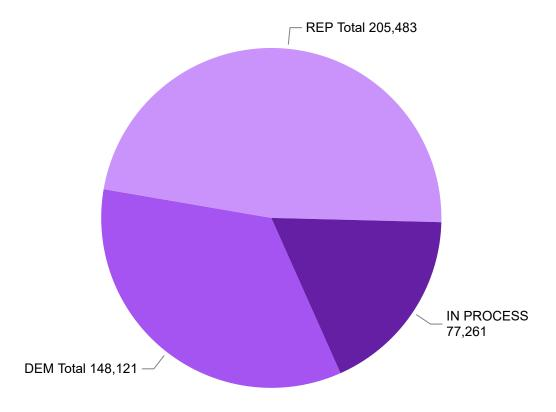
Unaffiliated Voters

1,714,852 UAF

Unaffiliated Preferences



Ballot Type Returned by Unaffiliated





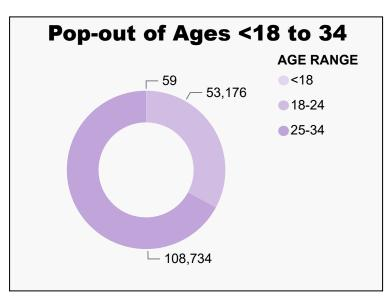
Total Ballots Tabulated by Age Range

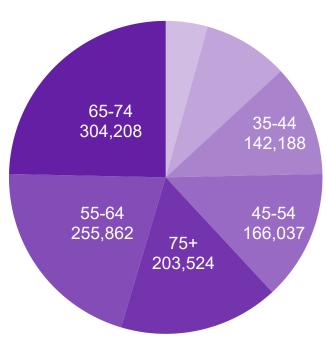
AGE RANGE <18 18-24 25-34 35-44 45-54 75+ 55-64 65-74

1,233,788TOTAL BALLOTS RETURNED

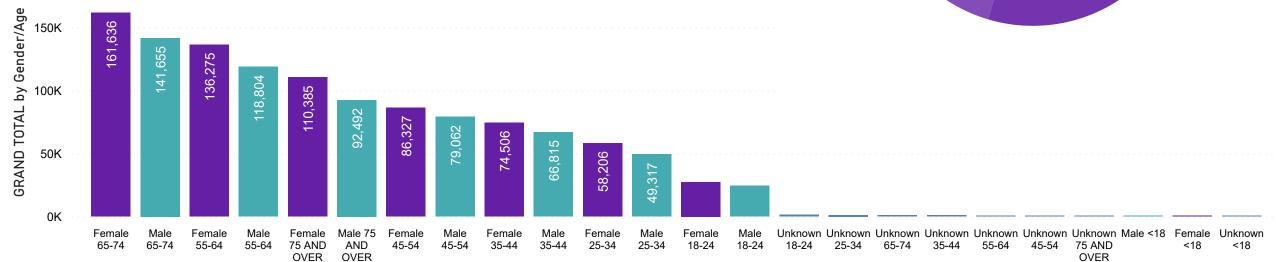
2022 State Primary

Ballot Return Reporting June 30, 2022 (as of 11:59 PM, June 29, 2022)





Total Ballots Tabulated by Gender/Age Range





1,233,788TOTAL BALLOTS RETURNED

2022 State Primary

Ballot Return Reporting June 30, 2022 (as of 11:59 PM, June 29, 2022)

65-74

200K

100K

50K

Ballot Type Tabulated by Age Range

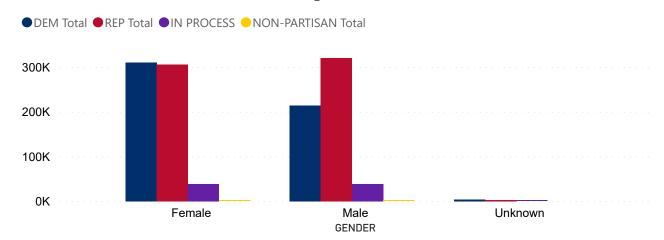


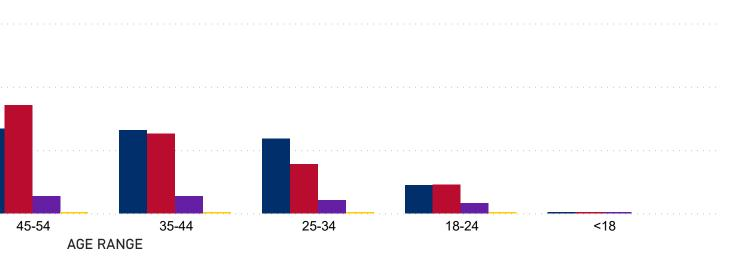
150K

55-64

75+

Total Ballots Tabulated by Gender





State Primary Comparison Trend Line 2022, 2020 & 2018

