

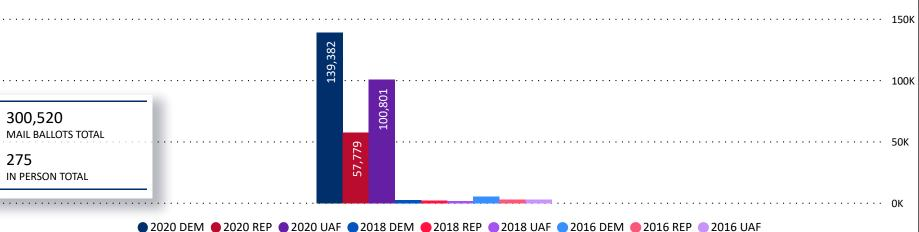
(as of October 14, 2020)

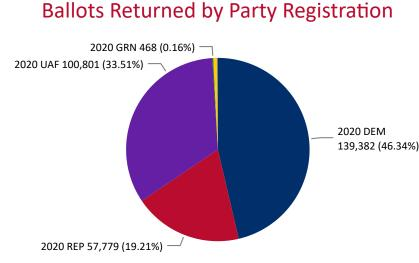
300,795

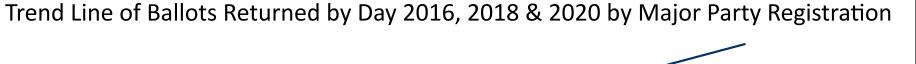
October 15, 2020 20 Days Out from Election Day

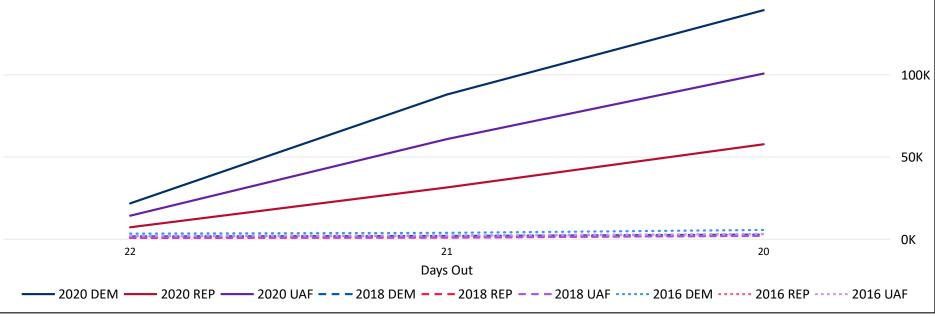
2020 General Election Ballot Return Reporting

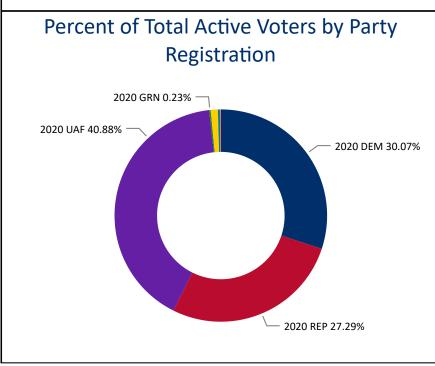














(as of October 14, 2020)

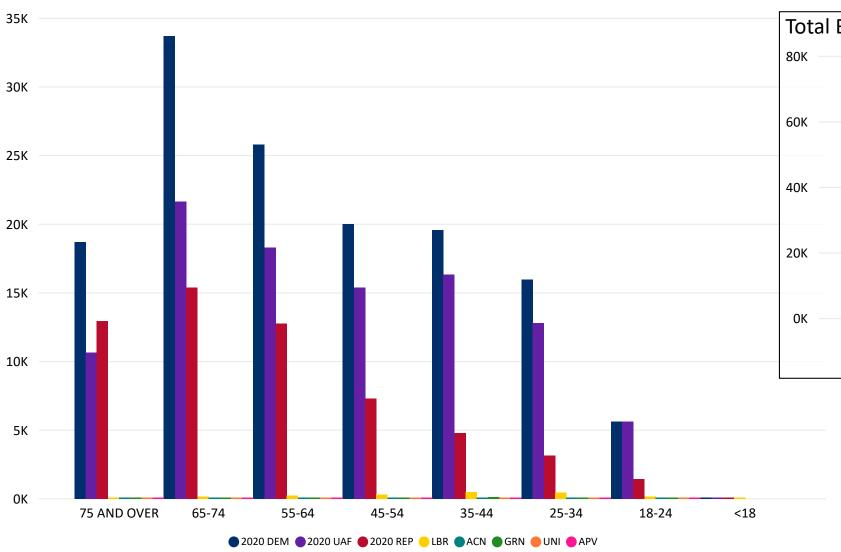
300,795

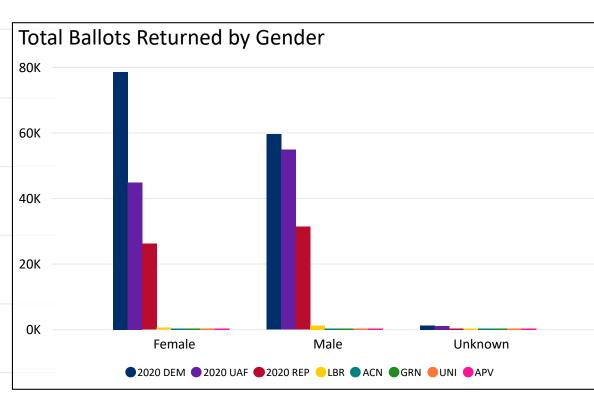
October 15, 2020
20 Days Out from Election Day

2020 General Election Ballot Return Reporting:

Party Breakdown by Gender and Age

Ballot Type Returned by Age Range





Colorado Secretary of State

2020 General Election Ballot Return Reporting:

Total Ballots Breakdown by Gender and Age

Ballots Returned by Gender/Age Range

Female

65-74

Male

65-74

Female

55-64

Male

55-64

45-54

AND

OVER

45-54

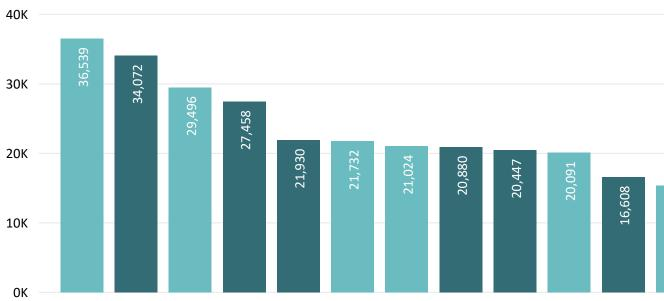
35-44

AND

OVER

35-44

25-34



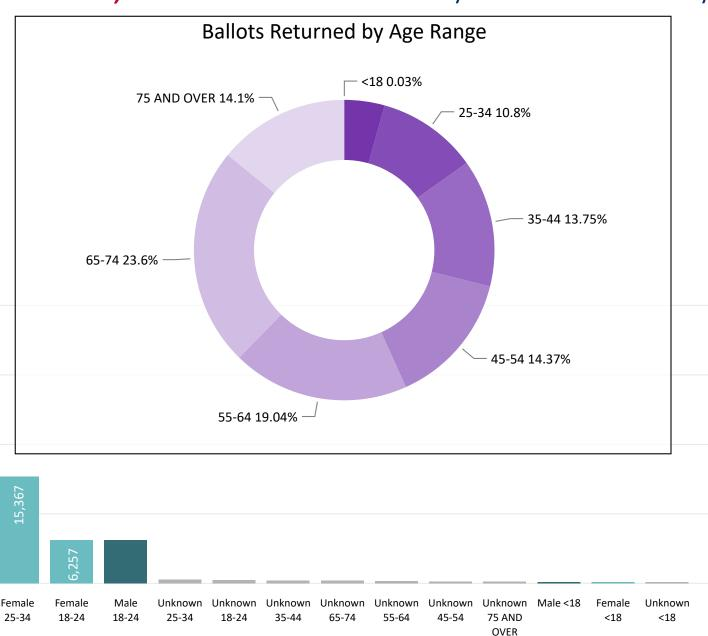
Total Ballots Returned

(as of October 14, 2020)

300,795

October 15, 2020

20 Days Out from Election Day





(as of October 14, 2020)

300,795

October 15, 2020

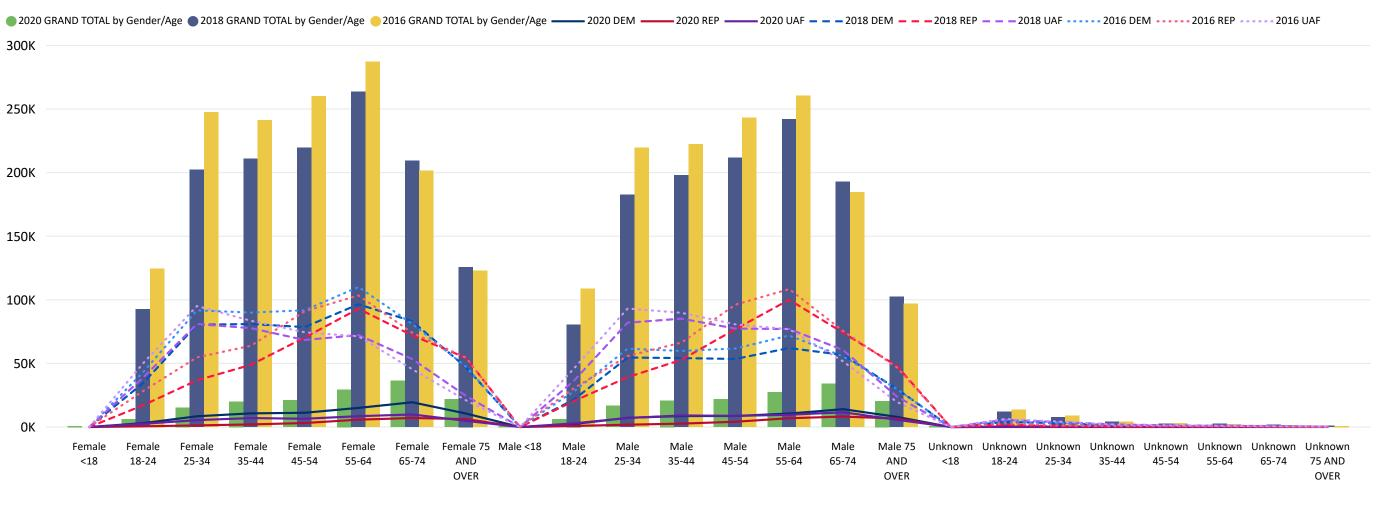
20 Days Out from Election Day

2020 General Election Ballot Return Reporting:

Comparison of 2020, 2018, & 2016 by Gender and Age & Major Party

Chart reflects current totals for 2020 and final totals from 2018 & 2016

Comparison of Ballots Returned by Gender/Age Range & Major Party 2020, 2018, & 2016





(as of October 14, 2020)

2020 General Election Ballot Return Reporting: by County

300,795

October 15, 2020
20 Days Out from Election Day

