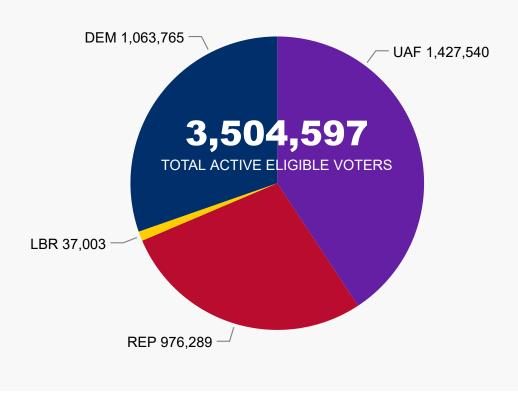
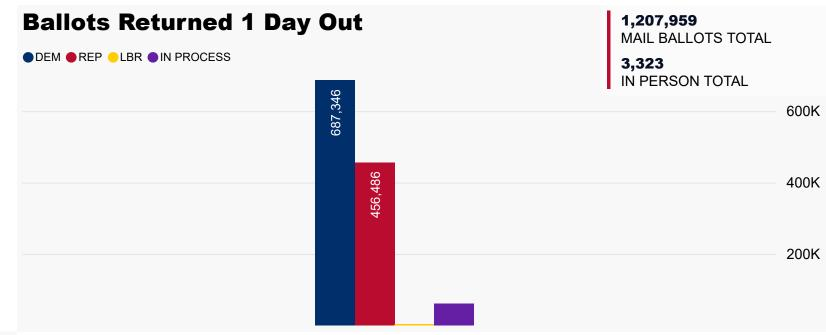


**1,211,282** TOTAL BALLOTS RETURNED

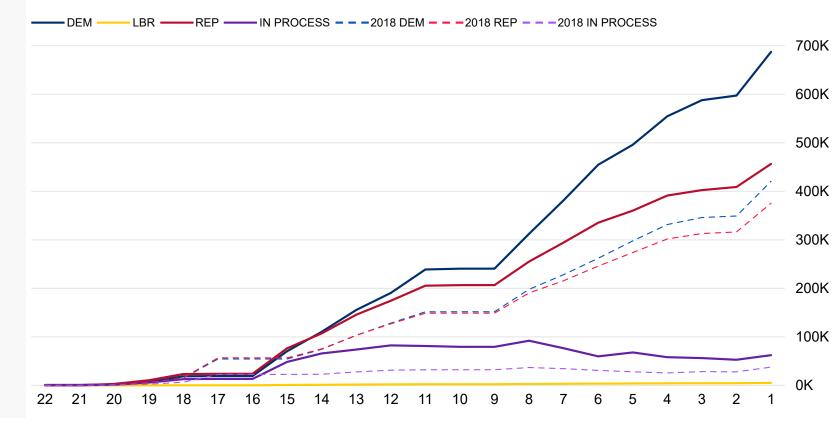
**2020 State Primary** Ballot Return Reporting 1 Day Out All totals as of June 29, 2020

### **2020 State Primary Eligible Active Voters**





### State Primary Comparison Trend Line 2020 & 2018





**2020 State Primary** Unaffiliated Turnout 1 Day Out All totals as of June 29, 2020

# **2020 State Primary Unaffiliated Voters**

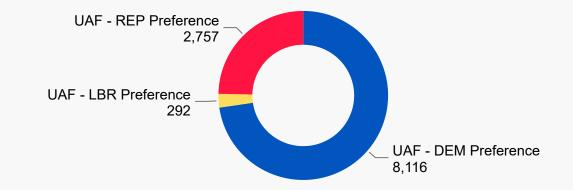
1,416,375 UAF - No Preference 8,116 **UAF** - DEM Preference

292 UAF - LBR Preference

2.757 UAF - REP Preference

### **Ballot Type Returned by Unaffiliated**

### **Unaffiliated Preferences**

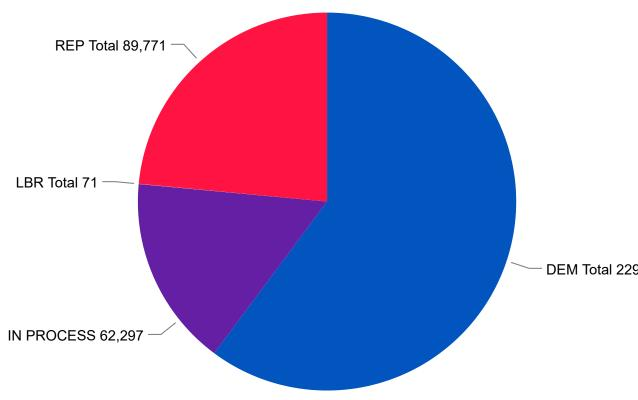


DEM Total 229,869

# 382,008 **UNAFFILIATED BALLOTS RETURNED**

#### In Process Ballots

In Primary Elections, Unaffiliated voters who do not choose a party preference receive a packet of both major party ballots in the mail. In Process Ballots are those packets that have been returned, but have not yet been processed to determine which major party ballot was returned.

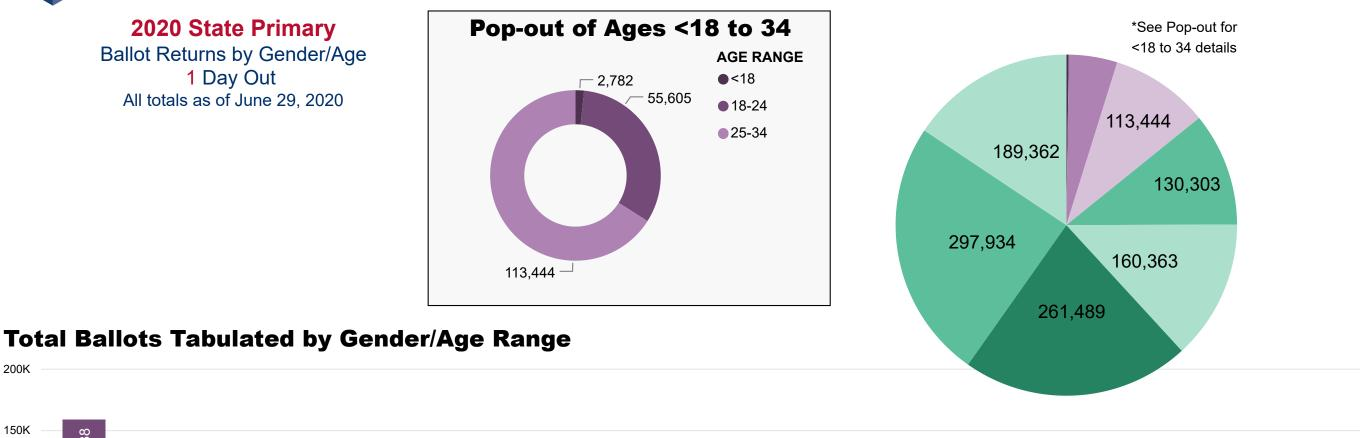


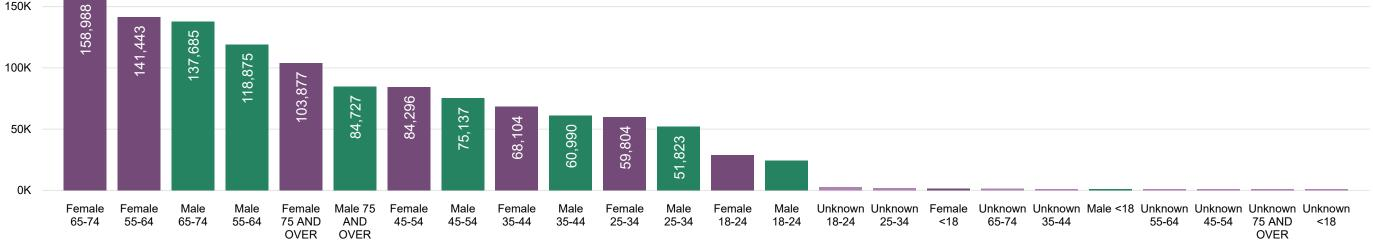


200K

### **Total Ballots Tabulated by Age Range**

AGE RANGE •<18 •18-24 •25-34 •35-44 •45-54 •55-64 •65-74 •75+



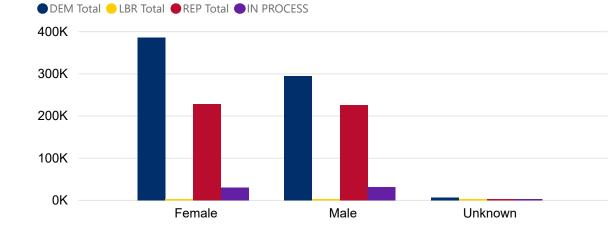




2020 State Primary

Ballot Returns by Gender/Age 1 Day Out All totals as of June 29, 2020

## **Total Ballots Tabulated by Gender**



### **Ballot Type Tabulated by Age Range**

