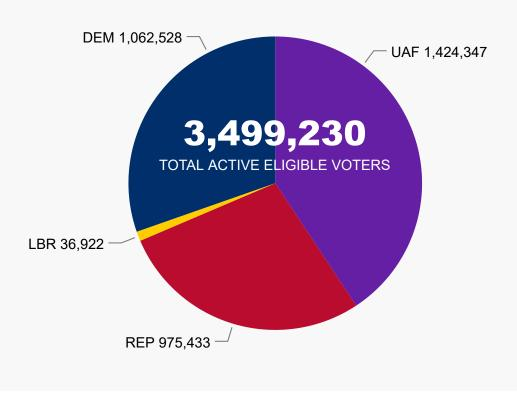
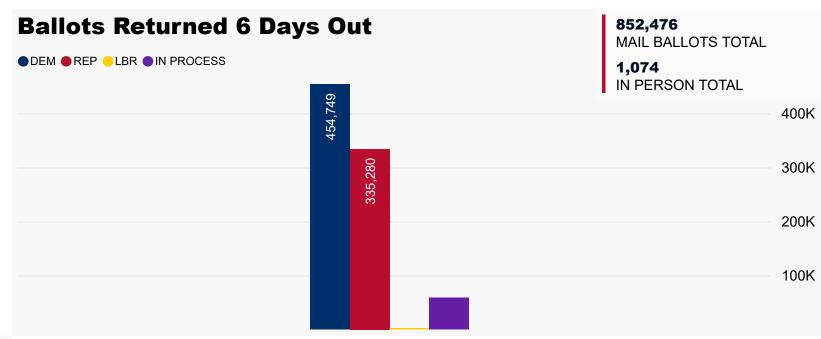


**853,550** TOTAL BALLOTS RETURNED

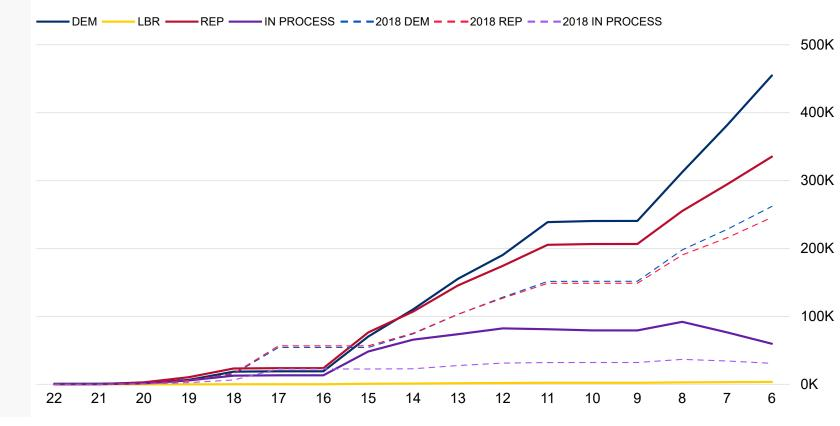
**2020 State Primary** Ballot Return Reporting 6 Days Out All totals as of June 24, 2020

### **2020 State Primary Eligible Active Voters**





### State Primary Comparison Trend Line 2020 & 2018





**2020 State Primary Unaffiliated Voters** 

1,413,408

UAF - No Preference

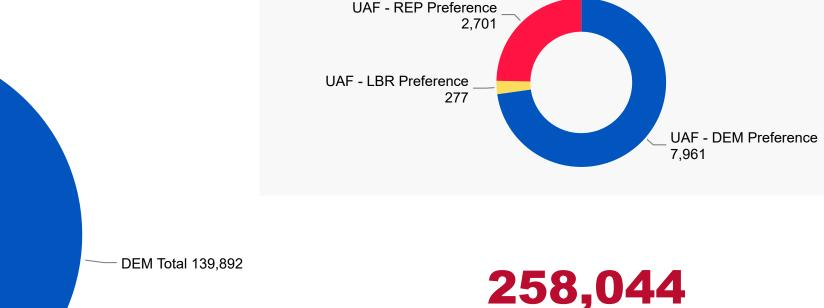
Unaffiliated Turnout 6 Days Out All totals as of June 24, 2020

7,961 UAF - DEM Preference **277** UAF - LBR Preference

**2,701** UAF - REP Preference

### **Ballot Type Returned by Unaffiliated**

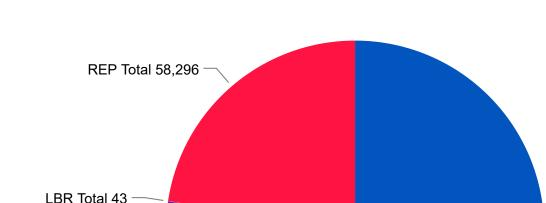
## **Unaffiliated Preferences**



# In Process Ballots

In Primary Elections, Unaffiliated voters who do not choose a party preference receive a packet of both major party ballots in the mail. In Process Ballots are those packets that have been returned, but have not yet been processed to determine which major party ballot was returned.

**UNAFFILIATED BALLOTS RETURNED** 



**2020 State Primary** 

IN PROCESS 59,813



### **Total Ballots Tabulated by Age Range**

AGE RANGE •<18 •18-24 •25-34 •35-44 •45-54 •55-64 •65-74 •75+

154,065

226,736

\*See Pop-out for <18 to 34 details

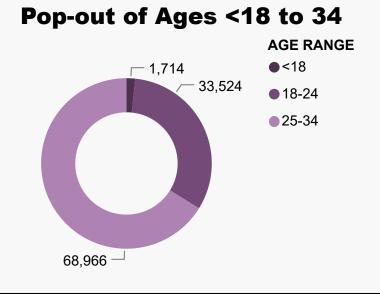
81,763

104.632

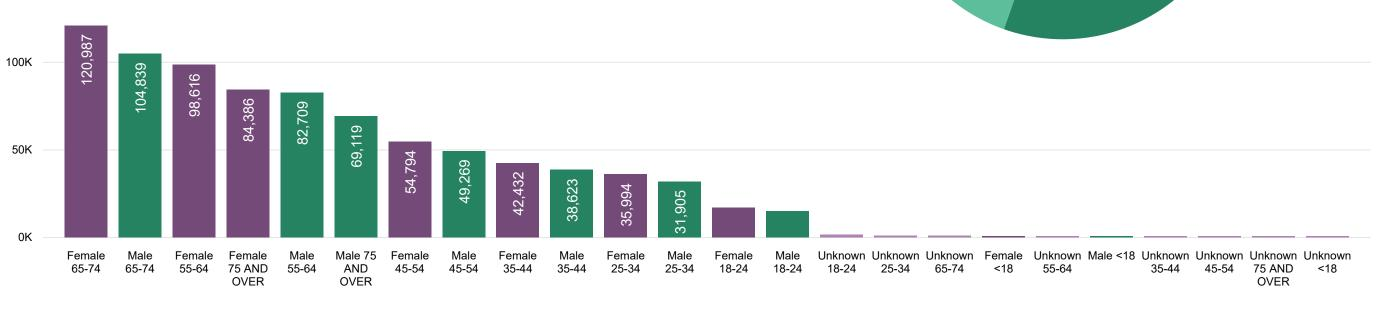
182,150

68,966

2020 State Primary Ballot Returns by Gender/Age 6 Days Out All totals as of June 24, 2020



### **Total Ballots Tabulated by Gender/Age Range**



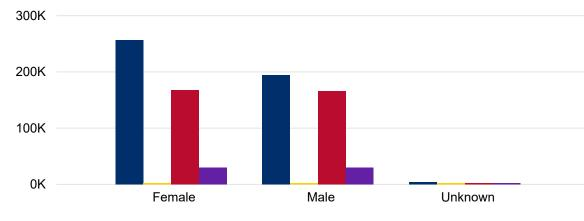


2020 State Primary

Ballot Returns by Gender/Age 6 Days Out All totals as of June 24, 2020

## **Total Ballots Tabulated by Gender**

● DEM Total ● LBR Total ● REP Total ● IN PROCESS



#### **Ballot Type Tabulated by Age Range**

● DEM Total ● LBR Total ● REP Total ● IN PROCESS

