Instructions for Supplier New Registration

e-File





Attention: The Colorado General Assembly recently relocated the Bingo and Raffles Law from Article 12 to Article 24 in the Colorado Revised Statutes. The Colorado Secretary of State's office is in the process of updating existing website references. In the meantime, please use this Excel table to see corresponding statutory references (XLSX).

e-File

Renew a license | Instructions (PDF)

Quarterly report | Instructions (PDF)

If your organization has never been licensed,

Apply for a new license | Instructions (PDF)

For all forms and instructions, see the forms list

forms list

Games managers

- · Online training and certification
- · Classroom training

Help

- · Consultation services
- FAQ
- List of licensed landlords, manufacturers & suppliers
- Progressive raffles fact sheet (PDF)
- Planning a raffle (PDF)
- Search bingo-raffle documents

Advisory Board

- · Board members and schedule
- · Advisory Board meeting minutes
- · Help shape Colorado's bingo-raffle rules

Tools & resources

- . 2017 Bingo market study (PPTX)
- · 2013 Bingo market study
- Bingo toolkit
- · Charitable gaming financial reports
- Fee schedule
- Newsletters
- · Success stories
- Tax-Exempt Organizations and Gaming IRS publication (PDF)
- News archive

Laws & rules

- Colorado Constitution, Article XVIII, Section 2
- · Bingo/raffles statutes
- · Bingo/raffles rules (PDF)
- . Laws and Rules Handbook (PDF)

- Navigate to the Bingo and Raffles home page
- When you are ready, select "forms list".



- Scroll down the Forms List page until you reach the Suppliers section.
- Select "Apply online" next to the Application for a Bingo Raffle Supplier License form.



Terms & conditions | Browser compatibility

- Review all of the information on this page.
- You will need to pay online at the end of the registration.
- Once you are ready, select "Continue".

Supplier information



- Enter all required information including: Registration year, Supplier's Name, Is this a corporation?, Supplier's Street Address, Phone #, and Email.
- Once you are ready, select "Continue".

Resident agent & records



- If the Supplier is not a Colorado resident, you must enter a Colorado resident agent.
- Proceed to the Location of records section on this page.

Resident agents & records continued



- If the Supplier is not a Colorado resident, you must enter where the Supplier's records are held.
- Once you are ready, select "Continue".

Equipment



- Add a separate description for each piece of equipment you sell, distribute or use in connection with bingo, raffle or pull tab activities in Colorado.
- Once you've entered equipment and are ready, select "Continue".

Suppliers



- Add all of the Manufacturers of your bingo-raffle items by using their current supplier license #.
- If the manufacturer's license # is not current, please contact your manufacturer to make sure they renew and then contact the SOS office for us to add them to your file once they have renewed.
- Once you are ready, select "Continue".

Colorado Agents



- For new Supplier, Agents will not be able to create a license associated with you until your new registration is complete.
- Once you are ready, select "Continue".

Owners



- You can enter owner's information on this tab. You can update and delete owners as needed.
- Once you are ready, select "Continue".

Attachments



- Attachments are only required for the items listed on the page.
- If you don't have attachments you can select Continue.
- To add a file, select "Add a file".

• Add a File

	Add a File	
	Browse for your file, select it, and type in a description.	
	Combined size of all files must be 4 MB or less. 1 MB = 1024 KB.	
	You can attach .jpg, .gif, .png, or .tif image files, or PDF files.	
Attach file will not appear until you have chosen a file	Choose File PDF Upload.pdf Description* New Registration Files Example:Proof of existence	Cancel

- You will need to choose a file by selecting "Choose File".
- Add a Description.
- "Attach file" will appear once you have chosen a file and added a description. Select "Attach File".

Attachments continued



- If you need to add or remove files you can do so.
- Once all files have been added, select "Continue".

• Sign & submit



- You will be given an opportunity to review your submission in the next step.
- When you are ready, select "Continue".

Review Registration and Continue to Payment

	You're not done yet. Review your registration and then click on Pay now to continue. If a PDF copy does not appear below, open the form in a new window to review it. Select to open a PDF copy of your registration in a new window.	
	LE-S1 Supplier License Colorado Secretary of State Bingo and Raffles Program 1700 Broadway, Ste. 200 Denver, CO 80290 Supplier's information Year 2017 Supplier name Supplier Street address Address	* +
You must select this to pay for your registration before it will be submitted.	City State ZIP/Postal code City CO 11111 Province Country Back	

- This is a review page only. If you need to make changes select "Back" to correct your registration.
- If your registration is correct, select "Pay now".

Payment



- You may pay with Credit or Debit or Prepaid Account.
- Select your "Payment Method".
- Enter your payment information and select "Pay now".

Receipt



- Your license registration has been submitted for review.
- You can print your receipt or send an email of your receipt to an email address of your choice.
- Take note of your Master ID to help you with logging in.

Instructions for Supplier Login and Status/Notifications e-File



Select "Log in" from the Bingo and Raffles Homepage



- In order to login to your account for the first time, you will need to reset your password.
- Select "Forgot password?"



- Enter your Master ID that you received after submitting your registration.
- Enter the Email you used in your registration.
- Select "Reset password". You should receive an email with a temporary password.

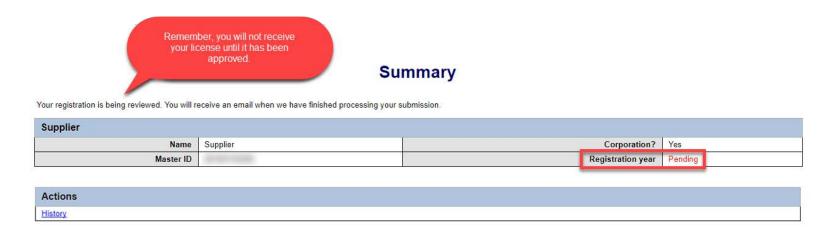
Bingo-Raffle

g in to your a	occount
Master ID *	
Password *	

Terms & conditions | Browser compatibility

- Look for an email with your Master ID and Temporary password.
- Enter the Master ID and in Password enter your Temporary password.
- Select "Log in"



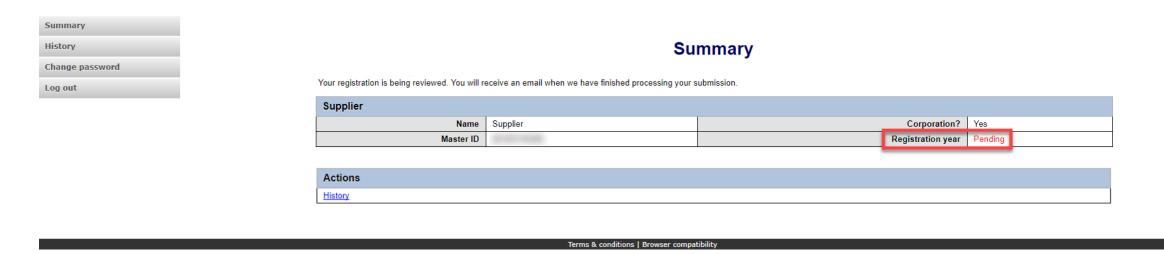


erms & conditions | Browser compatibility

- When you login you should see your summary page. You can review your registration status, history of submissions and change your password.
- See the next pages of these instructions for a list of registration statuses and notifications.

Supplier License Status


Pending



- Your registration is being reviewed.
- You will receive an email once the submission has been processed.

Supplier License Status

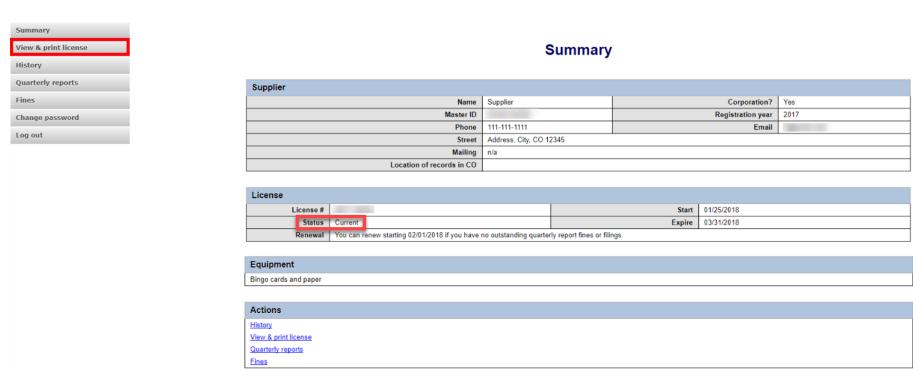
Pending – Fix and resubmit



- Your registration was rejected and an email was sent to you with reasons why.
- You will need to select "Fix and resubmit" to correct your registration and resubmit it.
- You will not need to pay again.

Supplier License Status

Current



- Your registration was approved and an approval email was sent to you.
- You are able to view and print your license by selecting "View & print license".
- Your summary page should show your license start and expiration date along with other info.

Supplier License Contact Info If you have questions or need additional assistance please contact the Bingo-Raffles program:

Call us at: 303-869-4910

or

Email us at: licensing@coloradosos.gov