Instructions for Landlord License New Registration e-File





Bingo and Raffles

Attention: The Colorado General Assembly recently relocated the Bingo and Raffles Law from Article 12 to Article 24 in the Colorado Revised Statutes. The Colorado Secretary of State's office is in the process of updating existing website references. In the meantime, please use this Excel table to see corresponding statutory references (XLSX).

e-File

Renew a license | Instructions (PDF)

Quarterly report | Instructions (PDF)

If your organization has never been licensed,

Apply for a new license | Instructions (PDF)

For all forms and instructions, see the forms list



Games managers

- · Online training and certification
- · Classroom training

Help

- · Consultation services
- FAQ
- List of licensed landlords, manufacturers & suppliers
- · Progressive raffles fact sheet (PDF)
- Planning a raffle (PDF)
- Search bingo-raffle documents

Advisory Board

- · Board members and schedule
- · Advisory Board meeting minutes
- · Help shape Colorado's bingo-raffle rules

Tools & resources

- · 2017 Bingo market study (PPTX)
- · 2013 Bingo market study
- Bingo toolkit
- · Charitable gaming financial reports
- Fee schedule
- Newsletters
- · Success stories
- Tax-Exempt Organizations and Gaming IRS publication (PDF)
- News archive

Laws & rules

- Colorado Constitution, Article XVIII, Section 2
- · Bingo/raffles statutes
- · Bingo/raffles rules (PDF)
- . Laws and Rules Handbook (PDF)

- Navigate to the Bingo and Raffles home page
- When you are ready, select "forms list".

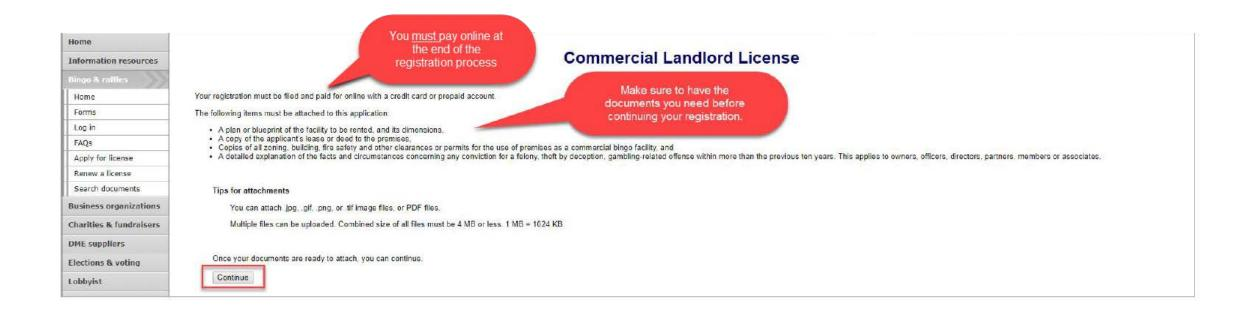


Landlords

Form name	e-File	Paper form	Instructions
Application for a Commercial Landlord License	Apply online	n/a	n/a
Renew a license	<u>Log in</u>	n/a	n/a
Bingo-Raffle Landlord Licensee Promotion Report	n/a	PDF	n/a

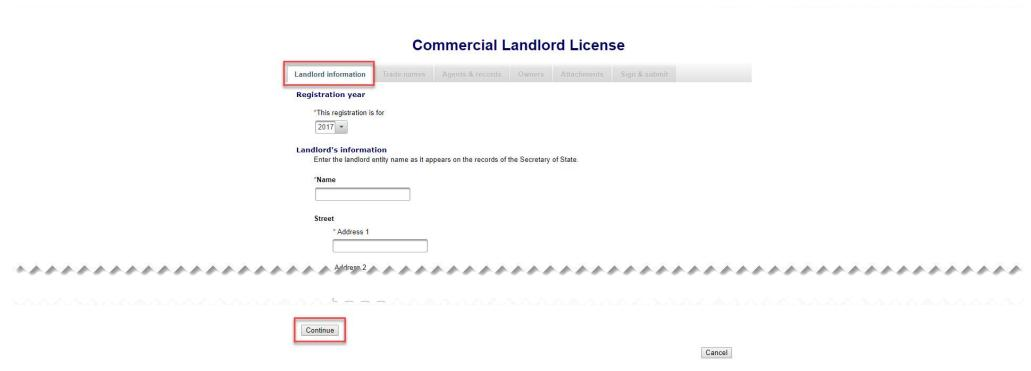
Terms & conditions | Browser compatibility

- Scroll down the Forms List page until you reach the Landlords section.
- Select "Apply online" next to the Application for a Commercial Landlord License form.



- Review all of the information on this page.
- You will need to pay online at the end of the registration.
- Once you are ready, select "Continue".

Landlord information



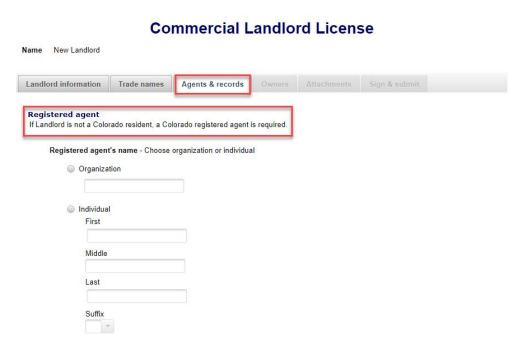
- Enter all required information including: Registration year, Landlord Entity Name, Landlord Street Address, Landlord Phone #, Landlord Email, Premises Address.
- Once you are ready, select "Continue".

Trade names



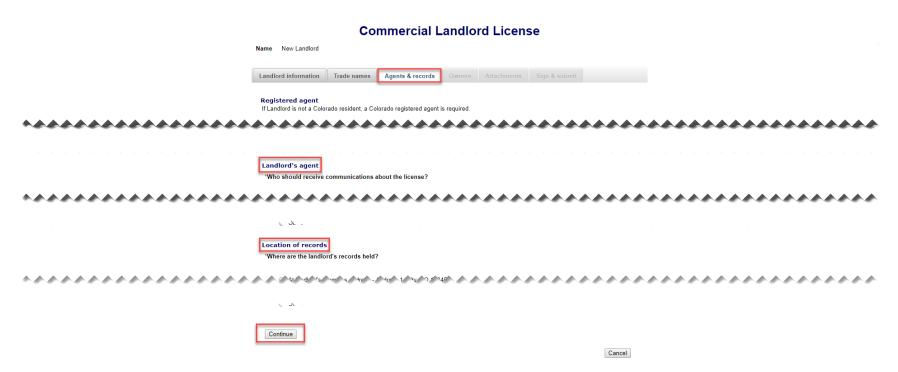
- Add all trade names used by the entity (landlord). You can delete trade names if you make a mistake.
- Once you are ready, select "Continue".

Agents & records



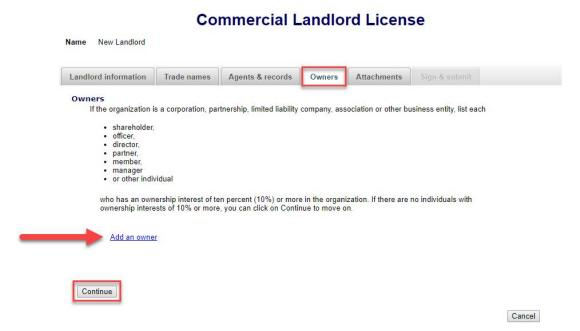
- If the Landlord is not a Colorado resident, you must enter a Colorado registered agent.
- Proceed to the Landlord agent and Location of records sections on this page.

Agents & records continued



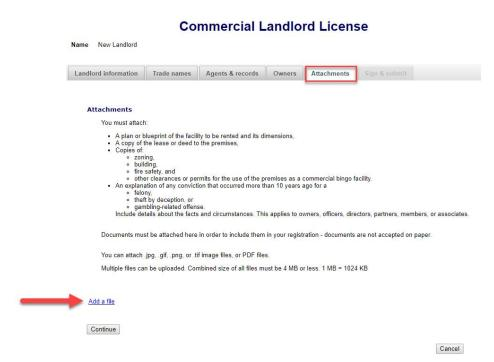
- You must select who should receive communications about the landlord's license.
- You must select where the landlord's records are held.
- Once you are ready, select "Continue".

Owners



- You can enter owner's information on this tab. You can update and delete owners as needed.
- Once you are ready, select "Continue".

Attachments



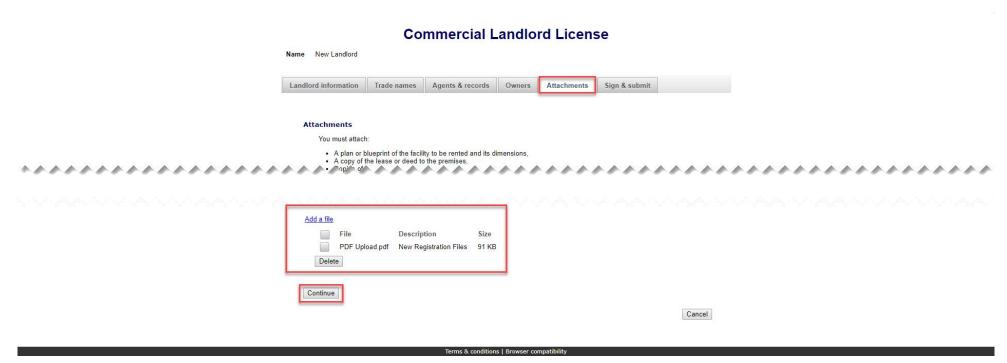
- Attachments are required for the items listed on the page.
- Once you are ready, select "Add a file".

Add a File

Browse for your file	e, select it, and type in a description.
Combined size of a	all files must be 4 MB or less. 1 MB = 1024 KB.
You can attach .jpg	g, .gif, .png, or .tif image files, or PDF files.
Choose File	PDF Upload.pdf
Description*	New Registration Files Example: Proof of existence
Aub Cl-	Ca
	Combined size of a You can attach .jpg Choose File

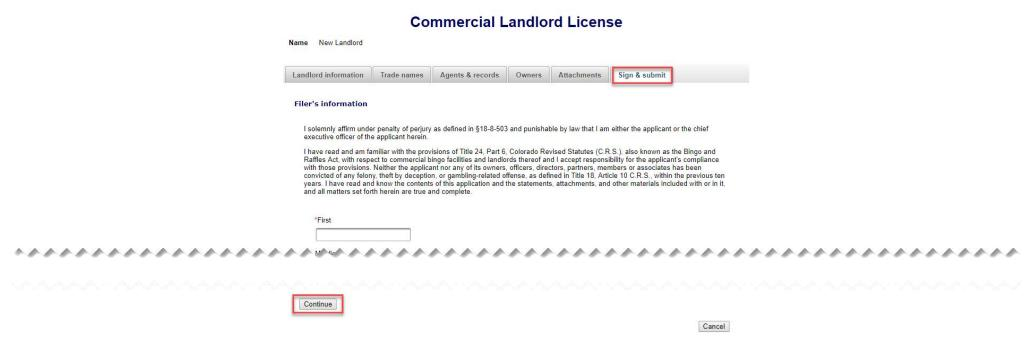
- You will need to choose a file by selecting "Choose File".
- Add a Description.
- "Attach file" will appear once you have chosen a file and added a description. Select "Attach File".

Attachments continued



- If you need to add or remove files you can do so.
- Once all files have been added, select "Continue".

Sign & submit



- Review the Filer's information section and fill in all required information.
- You will be given an opportunity to review your submission in the next step.
- When you are ready, select "Continue".

Review Registration and Continue to Payment

You're not done yet. eview your registration and then click on Pay now to continue. If a PDF copy does not appear below, open the form in a new window to review it.	Select to open a PDF copy of your registration in a new window.
LE-LL2 Application for a Commercial Landlord License Colorado Secretary of State Bingo and Raffles Program 1700 Broadway, Ste. 200 Denver, CO 80290 Landlord information Year 2017 Landlord name New Landlord Street address Address 1 City State ZIP code 12345 Pay now	

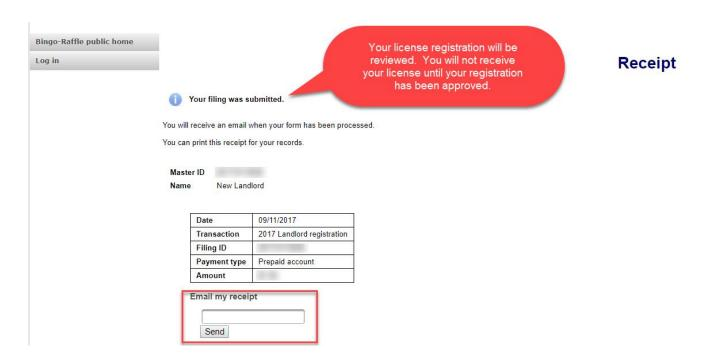
- This is a review page only. If you need to make changes select "Back" to correct your registration.
- If your registration is correct, select "Pay now".

Payment



- You may pay with Credit or Debit or Prepaid Account.
- Select your "Payment Method".
- Enter your payment information and select "Pay now".

Receipt



- Your license registration has been submitted for review.
- You can print your receipt or send an email of your receipt to an email address of your choice.
- Take note of your Master ID to help you with logging in.

Instructions for Landlord Login and Status/Notifications

e-File



Select "Log in" from the Bingo and Raffles Homepage



Terms & conditions | Browser compatibility

- In order to login to your account for the first time, you will need to reset your password.
- Select "Forgot password?"



Reset My Password



rms & conditions | Browser compatibility

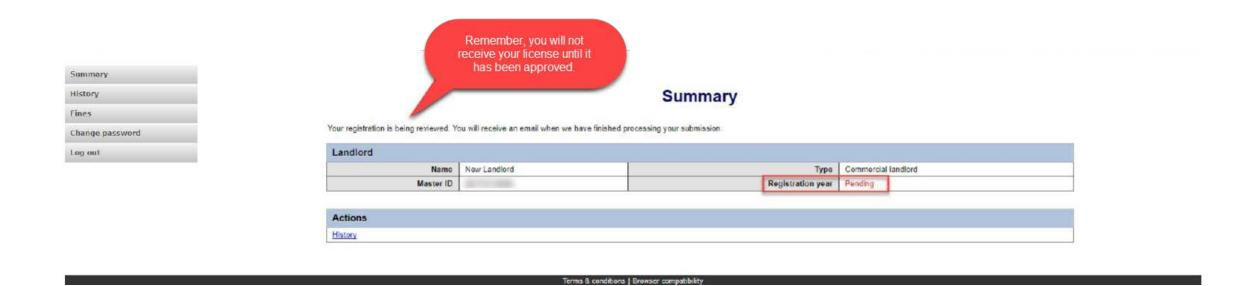
- Enter your Master ID that you received after submitting your registration.
- Enter the Email you used in your registration.
- Select "Reset password". You should receive an email with a temporary password.

Bingo-Raffle

og in to your a	account
Master ID *	
Password *	

Terms & conditions | Browser compatibility

- Look for an email with your Master ID and Temporary password.
- Enter the Master ID and in Password enter your Temporary password.
- Select "Log in"



- When you login you should see your summary page. You can review your registration status, history of submissions, fines and change your password.
- See the next pages of these instructions for a list of registration statuses and notifications.

Landlord License Status

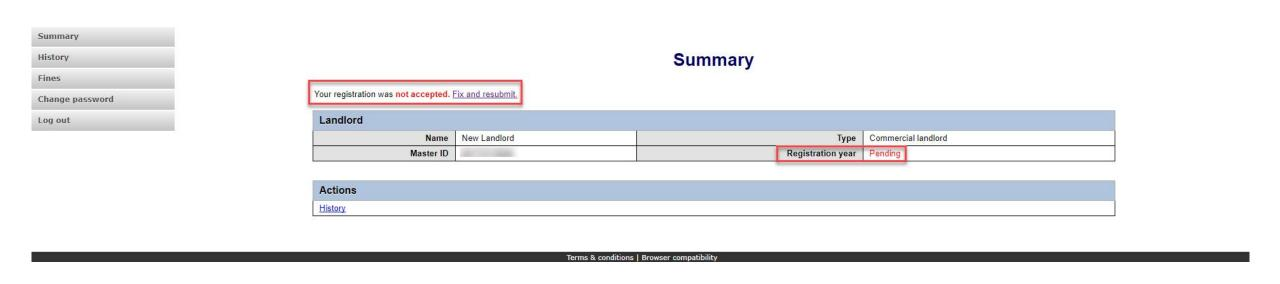
Pending



- Your registration is being reviewed.
- You will receive an email once the submission has been processed.

Landlord License Status

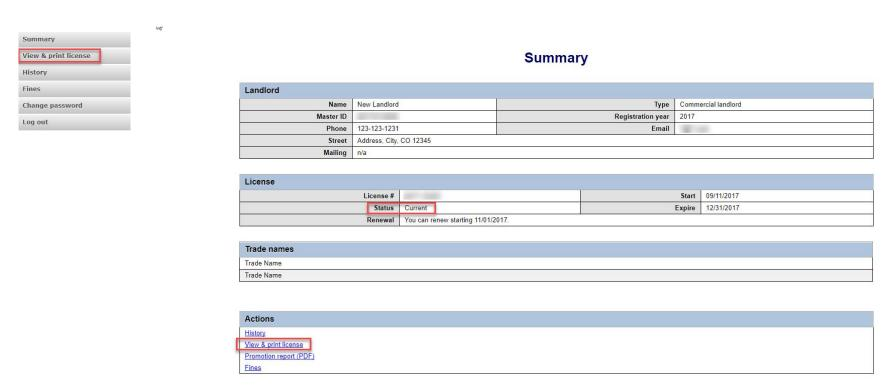
Pending – Fix and resubmit



- Your registration was rejected and an email was sent to you with reasons why.
- You will need to select "Fix and resubmit" to correct your registration and resubmit it.
- You will not need to pay again.

Landlord License Status

Current



- Your registration was approved and an approval email was sent.
- You are able to view and print your license by selecting "View & print license".
- Your summary page should show your license start and expiration date along with other info.

Landlord License Contact Info

If you have questions or need additional assistance please contact the Bingo-Raffles program at:

Call us at: 303-869-4910

or

Email us at: licensing@coloradosos.gov